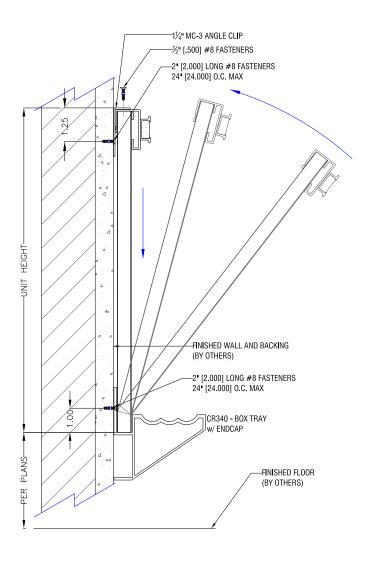
Wide Trim System (WTS)

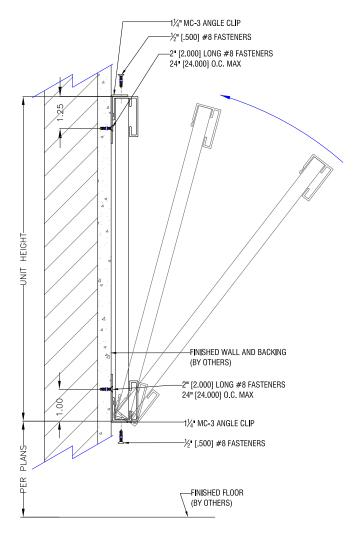
Writanium® Porcelain Markerboards, Chalkboards, & Tackboards

INSTALLATION INSTRUCTIONS

NOTES:

- 1. Adhesive is recommended behind all tackboards.
- 2. Backing must be located for successful installation.
- 3. Fastener type shall be determined by wall condition.
- 4. Contact manufacturer for fastener recommendation.



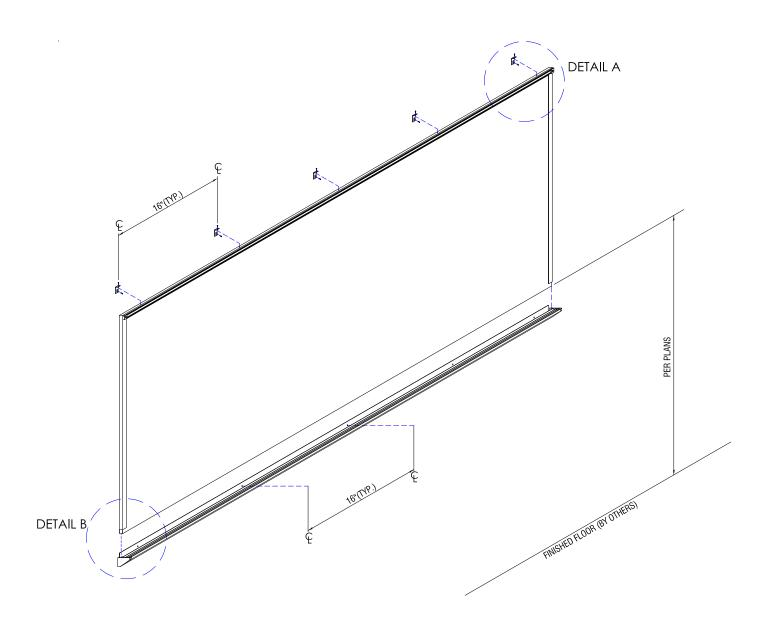




Wide Trim System (WTS)

Writanium® Porcelain Markerboards, Chalkboards, & Tackboards

INSTALLATION INSTRUCTIONS





Wide Trim System (WTS)

Writanium® Porcelain Markerboards, Chalkboards, & Tackboards

INSTALLATION INSTRUCTIONS

